Origin of the Q biotype and global view of the genetics of the whitefly *Bemisia tabaci*


J.K. Brown Department of Plant Sciences The University of Arizona, Tucson



Courtesy, T. Freeman

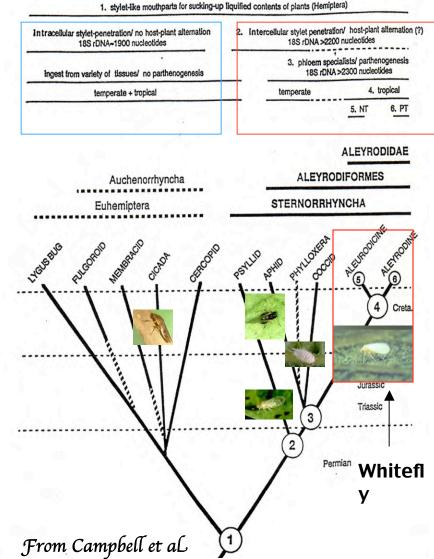
Bemisia tabaci Gennadius [Aleyrodidae]

- Homopteran-tropical origin
- Phloem specialist intercellular stylet penetration
- Haplodiploidy (2n female/1n male)



Primitive whitefly *Bernaea neocomica* Schlee in Lebanese amber: 120 to130 MY BP

[Stuttgart Natural History Museum Collection]





Adult

Pupal stage /4th Instar



Bemisia tabaci (Genn.)

- Worldwide, most important whitefly vector of plant viruses: irrigated cropping systems subtropics/tropics (local & invasive).
- Only whitefly vector of the genus: *Begomovirus*.
- Cryptic species = rich in biological variants-lacks distinguishing morphological (4th instar) characteristics.
- Synonymized from numerous species and variants by Russell, 1957 (morphological plasticity=host responsiveness [Mound; Basu and Mohanty, 1970's))
- Evidence for phenotypic (Bird, others 1950's) & genotypic variants.
- Species group/complex (A group of closely related species, usually w/ partially overlapping ranges: discontinuous gene flow) or aroun of species (no gene flow)

Concept of biologically distinct populations or 'races' Now know - different behaviors influence outbreaks, virus spread, & diversification

Bird (1957) recognized Jatropha race was 'host-restricted'; Low fecundity

Sida race was polyphagous; moderate to high fecundity

Proposed 'race concept'

Costa and Russell (1975) *B. tabaci* - Brazil did not colonize cassava (center of origin)

Cassava-associated populations - Africa (Burban et al., 1991) (transmitted ACMV, others)

= added to Bird's' race' hypothesis

AZ-A and B biotypes recognized after introduction of B biotype 1987-88 (Costa & Brown, 1990) Jatropha



Dr. Julio Bird



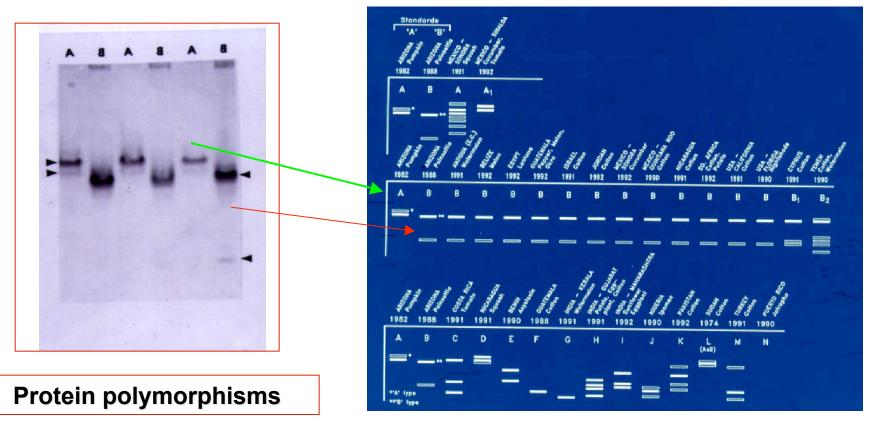


Sida

First evidence for genetic polymorphisms

(Burban et al., 1992; Costa and Brown, 1991-USA; Wool et al., 1989-Israel-Colombia)

- B biotype introduced to US & Caribbean, Central & So America & worldwide;
- Polyphagous, high fecundity, insecticide resistant; could transmit NW viruses
- Esterase patterns revealed genetic polymorphism b/t local 'A type' and invasive 'B' type + SSL symptoms in *Cucurbita* spp.
- Then ... genetically diverse worldwide populations



MT COI sequence analysis

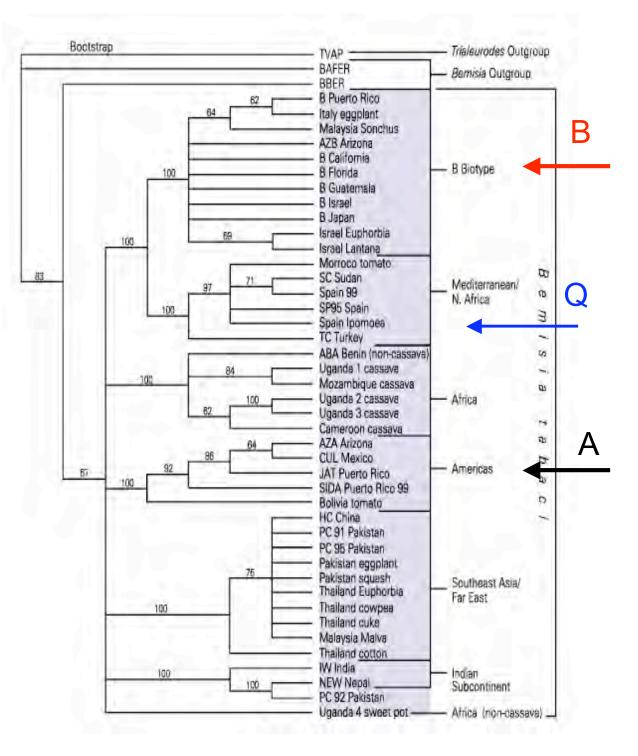
-- Seven+ phylogeographical groups

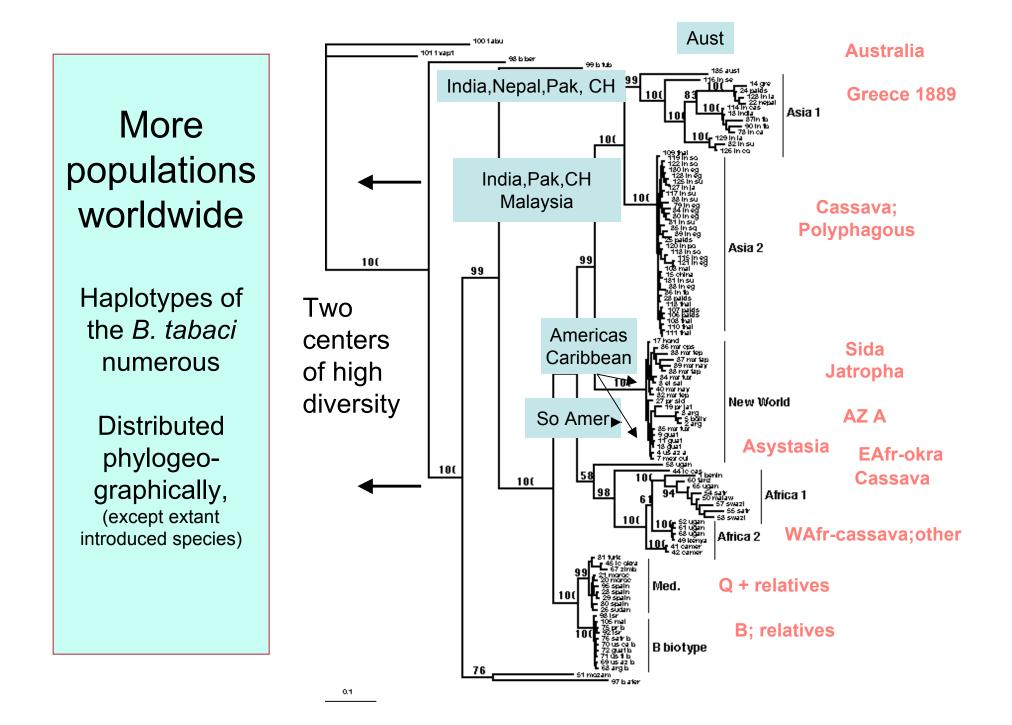
-- B biotype-Old World; A-New World

<u>Hypotheses</u>

B. tabaci is a species group .. or a number of separate species? (Gene flow?)

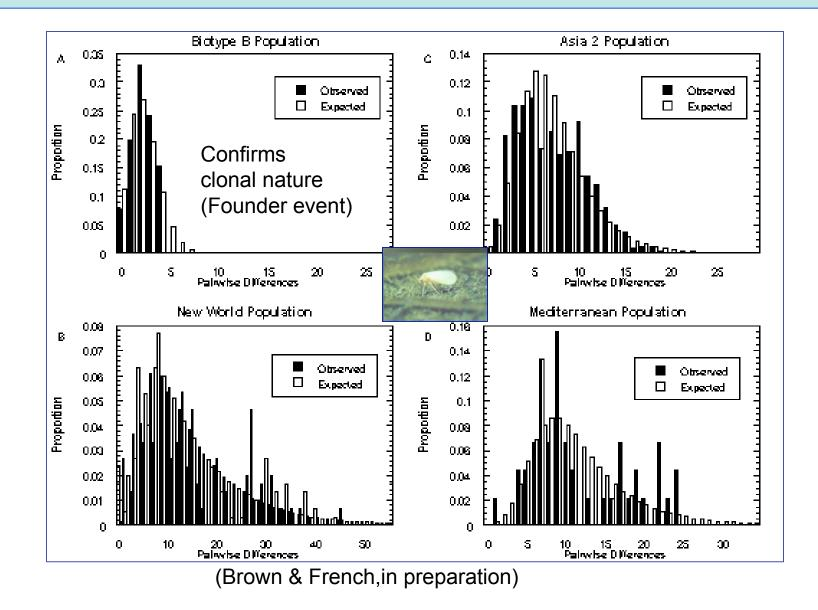






	Between clade comparisons		ons
	Clade	% nt identity	% nt divergence
	New World n = 8	91.4 - 99.0	1.0 - 8.6
Indian Subcontinent/ Far East n = 7		82.8 - 98.6	1.4 - 17.2
N. Africa- Middle East- Mediterranean Region n = 13		81.9 - 97.2	2.8 - 18.1
	o-Saharan Africa ABA, IC cassava) n = 42	88.9 - 99.7	0.3 - 11.1
Sub-Saharan Africa N = 44		80.3 - 99.7	0.3 - 19.7
	Outgroups		
	vaporariorum x All B. tabaci	71.3 - 76.5	23.5 - 28.7
B. afer x All B. tabac i		71.6	28.4

Population growth curves (Rogers, 1997) based on pair wise differences suggest different population histories



Greece 1889 holotype (upsurgent local or invasive population?)

Analysis of mtCOI sequences for the Greece population indicated it clustered with a Asia I (specifically, India) Suggests that it originated in India? from where it was introduced to Greece as an 'invasive species'. [Note: the Italian T biotype has affinity with Indian clade)

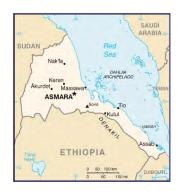
Origin of the B biotype (N. Africa/Medit/MidEast clade)

The B biotype traceable to the Sahel region of E Africa: Sudan, Ethiopia, Eretria, Uganda (arid, seasonal rainfall/food; dispersal phenotype). Transported to Israel 1970's (SSL, 1975); resistance to pyrethroids Transported on ornamentals to Europe, Americas/Caribbean, and worldwide.Named as a separate species (*B. argentifolii*); but it constitutes one variant!

Origin of the Q biotype (2005 introduced into US MEX, Japan, China) Mediterranean clade; Resistar neonicotinoids widely used to control the 'B'; Q



Historical Notes





A number of biotypes (~20) are now recognized based on behavorial & genetic differences

Host, geographical, environmental specialization

-Geographic range: limited geographical/host range, widely distributed

-Host range: monophagous, narrow, highly polyphagous

Vector Competency

-Variation in transmission competency suggests virus-vector coadaptation (concordant phylogeography viral CP/mtCOI)

Other Biotic Characters

-Dispersal behavior: short and long distance

-Insecticide resistance - highly variable and plastic

-Fecundity: ~50 to 300+ offspring

Molecular studies

-Highly divergent >24% mt COI (mt16S, ITS1-similar groups)

-Phylogeographical distribution

-Identical primary symbiont (homopteran paradigm-single infection/ species)

Unanswered Questions

What will the next invasive biotype be and why? Can we predict this? What is the underlying mechanism driving biotype formation, invasiveness, adaptability, fitness? When does displacement occur versus sympatric populations? How important are insecticides to selection? How important is hybridization to invasiveness, fitness? Are hybrids more fit than parents? Is *B. tabaci* a group of species or a species group? If so, between clades or within clades? What are the 'species' barriers?

Dr.Julio Bird Univ. of Puerto Rico

Acknowledgements

Undergrads (not shown): Nick Milani

